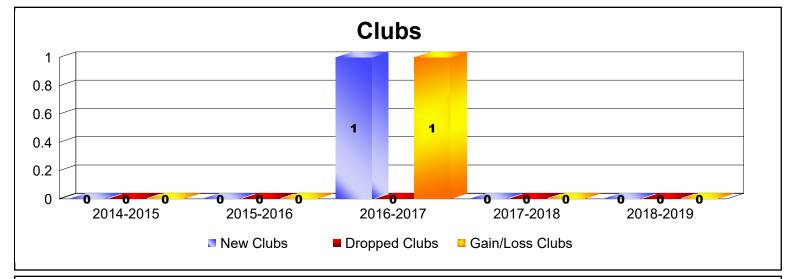
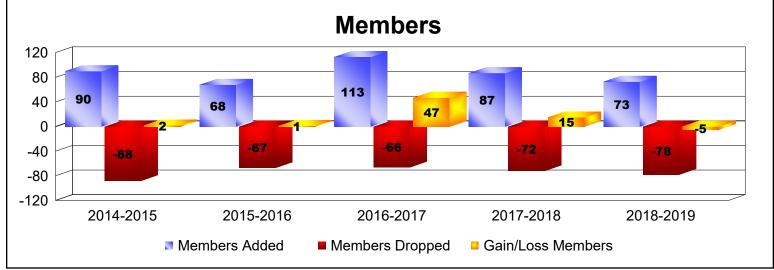
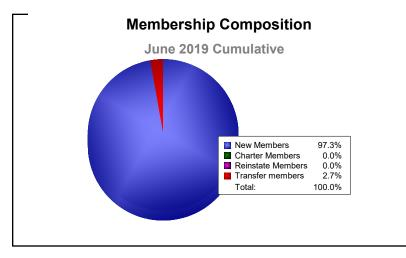
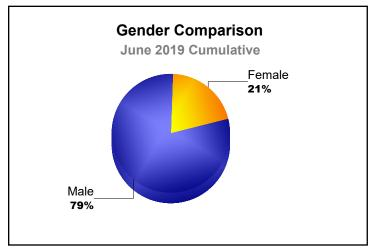
District 111NB As of June 2019 Cumulative

Year	New Clubs	Dropped Clubs	Gain/ Loss Clubs	New Members	Charter Members	Reinstate Members	Transfer Members	Total Member Added	Total Members Dropped	Gain/ Loss Members
2014-2015	0	0	0	82	0	0	8	90	-88	2
2015-2016	0	0	0	64	0	2	2	68	-67	1
2016-2017	1	0	1	86	20	0	7	113	-66	47
2017-2018	0	0	0	83	0	0	4	87	-72	15
2018-2019	0	0	0	71	0	0	2	73	-78	-5
Average	0	0	0	77	4	0	5	86	-74	12









MBR0065 Page 1 of 1 10/23/2019 1:29:17PM